

ERINA Discussion Paper No.1901e

Asian Bond Market Development

Masahiro KAWAI Representative Director and Director-General, ERINA

January, 2019

Niigata, Japan ECONOMIC RESEARCH INSTITUTE FOR NORTHEAST ASIA

Asian Bond Market Development

Masahiro KAWAI¹

Representative Director and Director-General, Economic Research Institute for Northeast Asia (ERINA), Niigata, Japan

Keywords: local-currency bonds; market liquidity; Asian Bond Fund; Asian Bond Markets Initiative; credit rating; cross-border securities settlement

1. Need for local currency bond markets in Asia

It was the 1997–1998 Asian financial crisis which made the region's policymakers and market participants fully acknowledge the importance of developing local currency (LCY) bond markets. Previously, emerging Asian economies had depended on domestic bank loans and foreign currency-denominated short-term loans to fund long-term domestic investment, with the latter leading to a doublemismatch problem (i.e., currency and maturity mismatches). Consequently, once foreign currency loans were not rolled over, the value of Asian currencies started to decline sharply, posing a serious challenge to business activity and the financial systems of these economies. What made matters worse was that these Asian economies lacked solid frameworks for the supervision and regulation of their banking systems, and their bank balance-sheets were fragile due to their unsound lending practices.

It was against this backdrop that policymakers and market participants came to recognize the need to create more balanced financial systems by developing and deepening the market for LCY-denominated long-term bonds, thereby channeling massive Asian savings into long-term investment in local currencies. It was believed that the expansion of LCY bond markets would help remedy their financial systems' excessive reliance on domestic banks and foreign-currency short-term loans and thus reduce the double-mismatch problem. Having the two

¹ The author thanks the Japan Society for the Promotion of Science (JSPS) for financial support through JSPS KAKENHI Grant Number 16K03733.

wheels of the financial market (i.e., the banking sector and the LCY bond market), emerging Asian economies would become more resilient to external or homegrown shocks.

There are five other reasons why the development of LCY bond markets has been considered a priority in many Asian economies in recent years. First, the dynamic economic growth that has been observed in emerging Asia (such as China, India, and the ASEAN member states) is expected to create increasingly large funding needs for private-sector fixed investment, thereby calling for the role played by the bond market.

Second, with the rising demand for investment in infrastructure facilities (such as transport, energy, and information and communication technology), the bond market is expected to play a significant role in raising long-term funds throughout the region.

Third, multinational corporations setting up factories and offices in emerging Asia have considerable needs in the securing of funds in local currencies for their operations (such as payment of wages and purchases of local inputs) through the LCY bond market.

Fourth, the rapid rise of the middle class and the wealthy in emerging Asia naturally requires expanding the opportunities for wealth accumulation and diversification, which can be filled by the LCY bond market as an arena for relatively secure long-term investment.

Fifth, long-term bonds would also provide pension funds, insurance institutions and other institutional investors with important asset investment opportunities in countries which have been developing national social security systems and/or are facing the prospect of a rapid aging of their populations.

The structure of domestic financing by ASEAN+3 firms, summarized in Table 1, shows that the banking sector and the stock market are the dominant sources of domestic financing for private firms. Domestic private-debt securities such as LCY bonds are the least used instruments for fund-raising, and this is particularly the case for firms in the BCLMV countries (Brunei Darussalam, Cambodia, Lao PDR, Myanmar and Vietnam). Even in countries like the Philippines and Indonesia, the role of domestic private-debt securities remains limited.

	Private credit by deposit money banks and other financial institutions (% of GDP)				Outstanding domestic private-debt securities (% of GDP)				Stock market capitalisation (% of GDP)				
	1990	2000	2010	2015	1990	2000	2010	2015	1990	2000	2010	2015	
China	75.9	107.4	119.7	140.4	3.3	7.7	33.9	46.6	2.4*	38.1	63.8	64.1	
Hong Kong	153.2	148.1	163.9	212.2	0.2	17.1	14.3		105.4	356.6	1,086.3	1,029.1	
Japan	167.6	186.5	174.8	175.6	38.5	48.9	77.6	62.8	113.3	80.4	64.6	99.8	
Korea, Rep.	50.3	75.1	91.4	136.6	27.9	50.7	64.8	67.3	43.8	44.1	92.3	85.9	
Brunei Darussalam		66.6	41.0	40.5									
Cambodia		5.9	25.0	56.5									
Indonesia	38.0	17.7	24.7	36.0		3.6	4.5	3.1	4.4	26.5	39.9	42.0	
Lao PDR	0.5	6.7	18.9										
Malaysia	76.9	122.8	101.7	119.6	18.2	32.8	60.0	46.2	99.1	134.6	141.8	129.0	
Myanmar	3.3	8.2											
Philippines	19.4	39.9	27.8	39.5		0.2	1.1	0.2	18.9	39.1	62.1	84.5	
Singapore	86.2	103.2	93.4	131.0	16.0	16.5	11.6		98.7	179.1	246.1	227.7	
Thailand	72.3	116.6	114.6	147.1	0.2	0.0	53.9	42.9	25.8	33.0	69.1	95.9	
Vietnam	13.7*	30.3	100.0	102.8							23.4	24.9	

Table 1: Structure of Domestic Financing by ASEAN+3 Firms

Note: Data marked with asterisks (*) for China and Vietnam are for 1992.

Source: Constructed by author using data from the World Bank Global Financial Development Database.

2. Development and deepening of the Asian bond market

Steady progress has been achieved in the development and deepening of LCY bond markets in East Asia. This effort has been supported by both the Asian Bond Markets Initiative (ABMI) led by the ASEAN+3 finance ministers and central bank governors, and the Asian Bond Fund (ABF) project undertaken by the Executives' Meeting of the East Asia Pacific Central Banks (EMEAP), an

organization made up of 11 central banks in East Asia and the Pacific.² The promotion of LCY bond markets has attracted strong interest from participants in the Asia-Pacific Economic Cooperation (APEC) Finance Ministers Meeting and in the Group of Twenty (G20) process.

2.1 LCY bond market size

Asian LCY bond markets—both sovereign and corporate bond markets—have steadily expanded and deepened since the Asian financial crisis across several ASEAN+3 countries, including Hong Kong. The exceptions are the BCLM (Brunei Darussalam, Cambodia, Lao PDR, and Myanmar) bond markets, where markets either do not exist or are in the early stages of development.

The total outstanding size of LCY bond markets in nine emerging ASEAN+3 countries (China, Hong Kong, Indonesia, Republic of Korea [ROK], Malaysia, the Philippines, Singapore, Thailand, and Vietnam) was US\$12,281 billion at the end of 2017. Of this total, the sizes of sovereign and corporate bonds were US\$8,175 billion and US\$4,106 billion, respectively, implying that sovereign bonds accounted for two thirds of the total. China's market was the largest, at US\$8,739 billion (71 percent of the total), followed by the ROK (US\$2,020 billion; 16 percent), Thailand (US\$346 billion; 2.8 percent), and Malaysia (US\$318 billion; 2.6 percent). Vietnam's market was the smallest, at US\$48 billion.

As a ratio of GDP, the total size of the nine economies' bond markets was 71 percent of their GDP. As Figure 1 indicates, the ROK has the most developed bond market (125 percent of GDP), followed by Malaysia (95 percent), Singapore (81 percent), Thailand (73 percent), and Hong Kong (72 percent). The smallest bond markets as a ratio of GDP are those in Indonesia (18 percent), Vietnam (22 percent) and the Philippines (35 percent). Bond markets in the ROK and Malaysia are developed because their corporate bond markets are also well developed, at 74 percent and 45 percent of GDP, respectively. In contrast, corporate bond markets in Vietnam (1 percent), Indonesia (3 percent) and the Philippines (6 percent) are the least developed. Although not reported here, the size of bond

² These are the central banks of Australia, China, Hong Kong, Indonesia, Japan, the Republic of Korea, Malaysia, New Zealand, the Philippines, Singapore, and Thailand.

markets in the BCLM countries is much smaller or virtually zero, both in absolute terms and as a ratio of GDP.

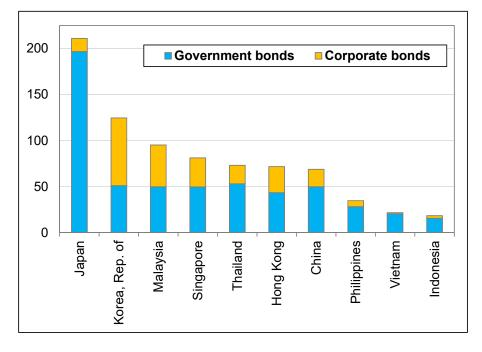
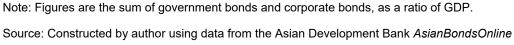


Figure 1: Size of Emerging East Asia's LCY Bond Markets (% of GDP), Dec 2017



One notable development is that in all economies with functioning sovereign bond markets, including Indonesia, the Philippines and Vietnam, stable yield curves have been formed for LCY government bonds. These yield curves are typically upward sloping, reflecting the fact that market participants have taken risk premiums into account in bond pricing or interest rate determination.

2.2 Market liquidity

Market liquidity, i.e., the degree to which bonds can be quickly bought or sold in the market without affecting their price, can be measured in several ways, such as by the turnover ratio, yield volatility, and bid-ask spreads. First, the turnover ratio is the value of bond trading in the secondary market relative to the average amount of bonds outstanding during a period. The higher the turnover ratio, the more active and thus liquid the secondary market. In the emerging ASEAN+3 economies for which data are available, there is no sign of a rise in the turnover ratio over time, although the ratio is typically higher for government bonds than for corporate bonds, suggesting that the government bond market is usually more liquid than the corporate bond market.

Second, yield volatility is the standard deviation of daily yield changes over the previous 21 trading days (a proxy for calendar month). Daily yield changes are computed from the previous closing bid yields of LCY benchmark 10-year government bonds. High-yield volatility suggests less predictability of the daily movements in bond yields, while low volatility implies that yields are relatively stable at around the average yields and thus the market is relatively liquid.

Malaysia and China have had the smallest yield volatility, while the Philippines and Indonesia have had the largest volatility in recent years. However, there is no clear declining trend in yield volatility over time. In Thailand and Vietnam yield volatility has declined recently, but in the Philippines it has risen in a trend.

Third, bid-ask spreads represent the difference between the highest price that a buyer is willing to pay for a security (bid) and the lowest price at which a seller is willing to sell (ask). Small bid-ask spreads suggest that the bond market is highly liquid, and large spreads suggest low liquidity. The ROK and China have the smallest bid-ask spreads, while Hong Kong and Vietnam have the largest spreads among the economies. Most of the economies other than Hong Kong have seen declining bid-ask spreads.

Thus, there is no clear trend toward greater market liquidity over the last 20 years or so, but the government bond markets tend to be more liquid than the corporate bond markets.

2.3 Investor profile for LCY government bonds

Investor profile is important in judging the degree of market liquidity as the diversity of investors suggests the presence of different portfolio strategies and views across market participants and thus contributes to more frequent trading of bonds than otherwise. The information on the investor profiles for LCY

government bonds depicted in Figure 2 shows that in most markets investors have increasingly diversified over time.

For example, in Indonesia, the ROK, and Thailand, the role of commercial banks as bond investors has diminished over time and the role of contractual savings institutions (such as pension funds and life insurance companies) has become more prominent in recent years. Indonesia has indeed seen a rapidly declining role for commercial banks, but the role of contractual savings institutions has not grown as fast as in the cases of the ROK and Thailand because the role of foreign investors has grown significantly.

In Malaysia, the role of contractual savings institutions has always been important since at least the beginning of 2010. All in all, the government bond markets in the ROK, Thailand and Malaysia have relatively well-developed institutional investors and a growing role for foreign investors.

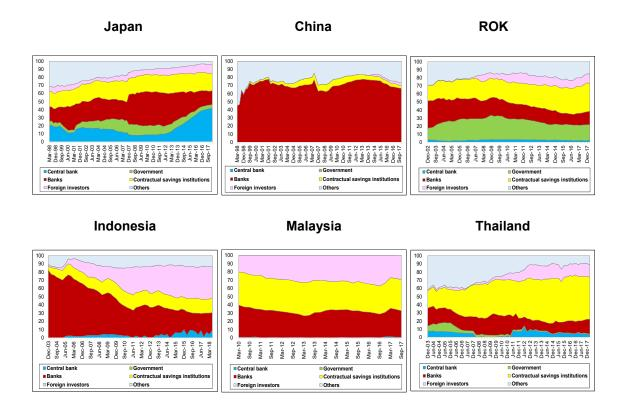


Figure 2: Investor Profile of LCY Government Bonds

Note: China's data for foreign investors are included within "Others" until March 2014. Thailand's data for each March, June, and September of the period 2004–2007 are interpolated using data for the Decembers

in the period 2003–2007, except for data for foreign investors and total holdings, which are available on a quarterly basis.

Source: Constructed by author using data from the Asian Development Bank AsianBondsOnline

In contrast, China has not seen investor diversification in the LCY government bond market. China's market is still dominated by commercial banks as investors and the roles of contractual savings institutions and foreign investors are very limited. This poses a challenge for China, which will face the aging of its population, and thus requires the development of contractual savings institutions, such as pension funds and other institutional investors, to support the elderly after retirement.

2.4 Issuers of LCY corporate bonds

Issuers of LCY corporate bonds have become increasingly diverse over time in several economies. Major issuers of corporate bonds used to be financial firms such as commercial banks and non-bank financial institutions, but an increasing number of non-financial firms have begun issuing corporate bonds. However, a few economies continue to see the dominance of financial firms as corporate bond issuers.

Looking at the top 10 corporate bond issuers as of the first quarter of 2018, the ROK is dominated by eight financial firms, China and Indonesia by seven financial firms apiece, and Malaysia and Vietnam by six financial firms apiece.³ In contrast, the Philippines, Singapore and Thailand have the most diversified issuer structures, each with three financial firms and seven non-financial firms, that is, in holding firms, property, water and breweries for the Philippines; in real estate, transportation, utilities and diversified firms for Singapore; and in commerce, utilities. construction materials. energy and food and beverages, communications, and transportation and logistics for Thailand. This is followed by Hong Kong, with four financial issuers and six non-financial issuers (in real estate, diversified firms, transportation, and utilities).

³ Data are taken from the Asian Development Bank Asia Bond Monitor, June 2018.

2.5 Perceptions of structural factors in LCY bond markets

Table 2 summarizes market participants' perceptions of the current state of several structural factors related to LCY bond markets in nine emerging ASEAN+3 economies—such as the diversity of investor profile, market access, foreign exchange (FX) regulations, transaction funding, tax treatment, settlement and custody, hedging mechanisms and transparency—which are known to affect bond market liquidity. These perceptions are shown on a scale from 1 to 4, where 4 indicates significant development and 1 significant underdevelopment.⁴

Market participants' views	CN	нк	ID	KR	MY	PH	SG	тн	VN	Average
Greater diversity of investor profile	3.0	2.0	2.9	3.2	2.9	2.6	3.0	3.0	2.5	2.8
Market access	3.0	3.8	3.4	3.2	3.0	2.6	4.0	3.5	2.5	3.2
FX regulations	2.5	3.8	3.0	3.0	2.7	2.7	4.0	3.5	2.0	3.0
Transaction funding	2.8	3.3	2.5	3.2	2.9	2.4	3.0	2.5	3.5	2.9
Tax treatment	2.5	3.8	2.3	2.5	3.6	1.9	4.0	3.0	3.0	2.9
Settlement and custody	3.8	3.8	3.2	3.5	4.0	3.1	3.8	3.0	2.5	3.4
Hedging mechanisms	3.0	3.3	2.1	3.2	2.7	2.0	3.0	2.5	1.5	2.6
Transparency	3.3	2.8	3.2	3.5	3.3	3.0	3.7	3.5	2.5	3.2
Average	3.0	3.3	2.8	3.2	3.1	2.5	3.6	3.1	2.5	3.0

2a: LCY government bond market

⁴ These scores were obtained through ADB's annual *LCY Bond Market Liquidity Survey* to assess liquidity conditions in LCY bond markets in emerging East Asia. The survey was conducted through face-to-face interviews, phone interviews and e-mail correspondence with bond market participants such as traders, bond pricing agencies, and regulators.

2b: LCY corporate bonds

Market participants' views	CN	нк	ID	KR	MY	PH	SG	тн	VN	Average
Greater diversity of investor profile	2.8	2.0	2.3	2.7	2.8	2.3	3.0	3.0	1.5	2.5
Market access	3.0	3.0	3.0	3.5	3.2	2.2	3.8	3.5	1.5	3.0
FX regulations	2.5	3.5	3.0	3.0	2.7	2.8	4.0	3.5	2.0	3.0
Transaction funding	2.8	3.5	2.6	3.2	3.0	2.7	3.3	2.5	2.0	2.8
Tax treatment	2.3	4.0	2.4	2.3	3.7	1.7	4.0	3.0	2.5	2.9
Settlement and custody	3.8	4.0	3.4	3.7	4.0	3.2	3.8	3.0	2.5	3.5
Hedging mechanisms	2.3	2.5	1.4	2.3	2.3	1.8	2.0	1.5	2.0	2.0
Transparency	3.3	2.5	2.7	3.7	3.7	2.8	2.8	3.5	2.0	3.0
Average	2.9	3.1	2.6	3.1	3.2	2.4	3.3	2.9	2.0	2.8

CN = China; HK = Hong Kong; ID = Indonesia; KR =Republic of Korea; MY = Malaysia; PH = Philippines; SG = Singapore; TH = Thailand; VN = Vietnam.

Note: Numbers were average scores provided by market participants, who were asked to rate their respective markets on a scale of 1 to 4 for each structural issue. A rating of 4 indicates that the respective bond market is considered significantly advanced or developed with regard to the particular issue, while a rating of 1 indicates that the market is heavily underdeveloped. The cells in orange indicate a score that is very low (2.0 or below) and the cells in yellow indicate a low score (between 2.1 and 2.5). (Abbreviations:

Source: Asian Development Bank AsianBondsOnline, https://asianbondsonline.adb.org/data-portal/

The table reveals that the corporate bond markets tend to have relatively more structural problems than the government bond markets, except for Malaysia in terms of country, and settlement and custody in terms of factor. Whether in government or corporate bond markets, Singapore is perceived to be the most developed market, while Vietnam is the least developed, followed by the Philippines and Indonesia. The factors which are adequately provided are settlement and custody, transparency, market access and FX regulations, while the most urgent factors that need to be addressed are hedging mechanisms and the diversity of investor profile, particularly for corporate bond markets.

2.6 Bond market integration

Regional financial integration through bond markets has been deepening among the ASEAN+3 countries, although the degree of such integration remains far lower than the degree of trade integration.

One indicator for financial integration is the ratio of foreign holdings of LCY government bonds to the total holdings or to GDP. Such data are available only for selected countries (i.e., China, Indonesia, the ROK, Malaysia and Thailand). As has been indicated in Figure 2, the share of foreign holdings within total holdings is highest for Indonesia, at about 40 percent in 2017, followed by Malaysia, at close to 30 percent, while the share for China is the lowest, at about 4 percent. Measured as a ratio of GDP, the share of foreign holdings is highest for Malaysia, at close to 20 percent, those for Indonesia, the ROK and Thailand are approximately 5 percent, and that for China is a mere 1 percent. This shows that Malaysia is reasonably open in the LCY government bond market but China remains virtually closed in its RMB-denominated government bond market.

Another indicator is the extent of the ASEAN+3 countries' intraregional investment for portfolio debt, which has been on a rising trend. The ASEAN+3 international portfolio debt investment has been directed mainly toward the mature markets in North America and the European Union, rather than Asia and the ASEAN+3 countries particularly. Indeed the share of intraregional investment within the ASEAN+3 countries used to be low, at 3–4 percent until the mid-2000s, and steadily rose to 13 percent in 2014. For this the most recent data are available from the Asian Development Bank's Asia Regional Integration Center (ARIC) dataset. However, this is lower than its intraregional portfolio equity share of 18 percent in the same year (or the peak of 25 percent achieved in 2007) and far lower than the intraregional trade share of 45 percent in the mid-2010s.

3. Policy initiatives to promote Asian bond market development

The development of LCY bond markets in the ASEAN+3 countries can be explained partly by market forces and partly by joint policy initiatives undertaken by ASEAN+3 finance ministries and central banks.

3.1 Asian Bond Fund (ABF)

One initiative that has made significant headway is the project undertaken by the EMEAP to set up the Asian Bond Fund (ABF), with an emphasis on creating an environment to help private-sector financial institutions introduce investment trusts that track the Asian LCY bond markets. Worthy of note is the Asian Bond Fund 2 (ABF2), launched by EMEAP in December 2004. ABF2 consists of two components, a Pan-Asian Bond Index Fund (PAIF) and a Fund of Bond Funds (FoBF). PAIF is an exchange-traded bond fund investing in LCY sovereign and quasi-sovereign bonds issued in eight emerging EMEAP economies (China, Hong Kong, Indonesia, the ROK, Malaysia, the Philippines, Singapore and Thailand). FoBF has a two-tiered structure with a parent fund investing in eight sub-funds, each of which invests in LCY sovereign and quasi-sovereign bonds issued in their respective markets. PAIF and the eight sub-funds are passively managed by private fund managers against a Pan-Asian bond index.

Through such a structure, ABF2 aims to promote low-cost and efficient products, and increase investor awareness and interest in emerging Asian bonds. ABF2 has not only attracted a great deal of attention from market participants, policy researchers, and the media, but also contributed to the expansion of LCY bond markets in emerging Asia.

3.2 Asian Bond Markets Initiative (ABMI)

To strengthen the resilience of the region's financial system, in 2002 the ASEAN+3 finance ministers launched the Asian Bond Markets Initiative (ABMI), which encouraged the development of LCY bond markets as an alternative source to foreign currency-denominated short-term bank loans for long-term investment financing. Over the past 16 years, ASEAN+3 finance officials have been focusing on four areas: (i) promoting the issuance (supply) of LCY bonds; (ii) facilitating the demand for LCY bonds; (iii) strengthening the regulatory framework; and (iv) improving bond market infrastructure. Various working groups have been formed to help develop LCY bond markets.

One of the visible outcomes of the ABMI's policy efforts is the establishment of the Credit Guarantee and Investment Facility (CGIF) in November 2010, whose

objective is to provide credit enhancement for LCY bonds issued by private companies in the ASEAN+3 region. Credit enhancement is essential for corporate bond issuance, as the stand-alone ratings for issuers may be below the level typically sought by institutional investors in the region. While CGIF has been supporting the issuance of corporate bonds, its guarantee capacity is likely to remain significantly low compared to the long-term financing needs in the region. The expansion of both the guarantee operations of CGIF with capital increases and higher leverage ratios and the domestic guarantee facilities (like those found in Indonesia, the ROK, and Malaysia) to complement those of CGIF will be essential to closing the financing gap for long-term investment in the region. CGIF has indeed decided to increase its paid-in capital from the initial US\$700 million to US\$1.2 billion.

ASEAN+3 financial officials also established the ASEAN+3 Bond Market Forum (ABMF) in September 2010 as a platform for dialogue between ASEAN+3 financial authorities and market participants and experts with a view to promoting the harmonization of regulatory standards and market practices (such as issuance, trading and clearance of bonds) and thus cross-border transactions in the region. It aims to facilitate cross-border bond transactions and market integration in the region while supporting the frontier markets of the BCLMV in developing good practices and common standards. The establishment of the ABMF is vital, as most of the efforts to develop, deepen and integrate LCY bond markets will have to be undertaken mainly by private-sector entities (i.e., issuers, investors, intermediary firms, securities exchanges, and credit-rating agencies). Policymakers (governments, central banks, and international organizations) can help set up conducive environments for LCY bond market development, deepening and integration. Private sector inputs into policy processes are greatly needed and certainly benefit LCY bond markets.

A notable achievement of the ABMF was the development of the ASEAN+3 Multi-Currency Bond Issuance Framework (AMBIF) to make it possible for qualified issuers from ASEAN+3 to issue bonds in any participating member country with standardized documentation and well-defined implementation procedures. Under AMBIF, issuance approval processes are expected to be expedited and issuance costs reduced through standardized documentation. The first AMBIF pilot bond was issued in September 2015 in Thailand by Mizuho Bank for a total of THB3 billion, with a three-year maturity and a coupon rate of 2.33 percent.

Once cross-border bond issuance becomes mainstream within ASEAN+3, policymakers may consider expanding bond issuance under AMBIF to firms in other parts of Asia. Investors from outside ASEAN+3 may also be encouraged to invest in corporate bonds issued under AMBIF. A more diversified base in terms of issuers and investors under AMBIF would expand and deepen LCY bond markets and lower transaction costs, benefitting not only the ASEAN+3 countries but also Asia more broadly on the whole. In this sense, it is highly welcome that ASEAN+3 agreed to accept interested non-ASEAN+3 countries into the ABMF as observers. This would help such observer countries in developing their own LCY bond markets by not only learning from the good experience and practices gained therein, but also by working with the ASEAN+3 countries.

4. Challenges for further development of Asian bond markets

To develop and deepen Asia's LCY bond markets, the authorities have been taking a series of measures, such as expanding the size of LCY bond markets with varying maturities, diversifying issuer and investor bases, promoting market liquidity, erecting appropriate market regulation, and strengthening market infrastructure. The BCLM countries face the basic challenge of creating functioning LCY government bonds. For other ASEAN+3 countries to move to the next stage, policy actions may focus on deepening and regionally integrating LCY corporate bond markets through the liberalization of capital account regulations, the harmonizatino of regulations, market rules and practices among countries, and establishing common institutions for the region (such as for credit rating and cross-border settlement).

4.1 Boosting cross-border issuance and trading of LCY bonds

We have already noted that the level of cross-border transactions of LCY bonds conducted within ASEAN+3 is low. This is in stark contrast to the situation in Europe, where as much as 70 percent of cross-border bond investment is made

in European bonds, pointing to a very high degree of intraregional bond market integration in comparison to Asia. While intra-Asian bond investment has increased in recent years, it has yet to reach a meaningful level, leaving a significant potential upside for coming years.

To boost cross-border issuance and trading of LCY bonds in Asia, it will be essential that capital flow regulations and foreign exchange controls be relaxed, that regulations, rules, systems, and accepted market practices be harmonized among countries, and that supporting common institutions (i.e., credit-rating agencies and a cross-border settlement organization) be developed for the region.

While rising foreign investor participation in LCY debt markets can help reduce borrowing costs and spread risks more broadly among investors, it can also raise external funding risks for the issuer. This is particularly true for markets with a narrow domestic investor base and limited hedging instruments, as these factors limit the markets' ability to absorb the impact of global investors' selling-off of LCY assets during periods of market turbulence. Emerging-market assets were sold off heavily during the taper tantrum in May–August 2013, when the signaling by then Federal Reserve Chairman Ben Bernanke of the tapering of highly accommodative monetary policy invited sharp declines in debt, equity, and currency prices in the "fragile five" and other emerging economies.

Looking forward, the interest rate normalization pursued by the Federal Reserve could worsen emerging-market debt sell-offs and lead to significant financial turmoil, as is currently observed in Turkey, Argentina, Brazil and elsewhere. This suggests a prudent approach is warranted, together with global financial safety nets.

4.2 Credit ratings

The presence of high-quality rating agencies is vital for well-functioning bond markets. There are many local credit-rating agencies in Asia, which rate local issuers based on a "national scale," that is, using each sovereign issuer as an AAA benchmark. In contrast, global rating agencies provide ratings for high-quality issuers based on a "global scale", that is, by differentiating various risk

classes of sovereign and non-sovereign issuers; but they do not provide ratings for a large number of smaller local corporate issuers. Local rating agencies do provide such ratings for local issuers, but they have limited rating capacities and their rating methods are different between countries.

There is a need to enhance the technical capacities of local rating agencies and increase the comparability of rating methods among countries. Continued efforts are in place to help prepare Asian credit-rating agencies for Basel III implementation and adoption of the fundamentals of the International Organization of Securities Commission's (IOSCO) code of conduct. It is essential that rating-standard harmonization efforts for local rating agencies be stepped up.

4.3 Cross-border securities settlement

With the growth of local currency bond markets, there is an increasing recognition that Asia will need a regional clearing and settlement infrastructure. So far, local settlement systems (national central securities depositories) have provided for delivery-versus-payment and served the needs of local investors without much problem. While the existing global arrangements for cross-border bond transactions—involving international settlement institutions (such as Euroclear and Clearstream) and global custodians (such as the US and European financial institutions)—are efficient and have served Asia well, with the expanding volume of transactions, Asian investors will expect an increasing exposure to the risk of being in a different time zone, i.e., the Herstatt risk. The time zone differences which exist for fund payment and securities settlement make it a challenge to recover money from a counterpart financial institution that has run into financial difficulties or gone bankrupt during the creditor's non-business hours.

One important way to reduce this time-zone risk is the creation of a regional clearing and settlement organization, which should be considered as a public good for both regional and global investors. Work needs to be accelerated to review various risks in cross-border payments and settlements and analyze options to reduce such risks, including the establishment of an Asian clearing and settlement infrastructure.

5. Conclusion

There has been steady progress in LCY bond market development in the ASEAN+3 countries in terms of market size and liquidity, but the degree of market development varies among countries. The BCLM countries have yet to create functioning bond markets, particularly those for government bonds. Indonesia, the Philippines and Vietnam have created such markets for government bonds with stable yield curves but have yet to develop attractive corporate bond markets. China, the ROK, Malaysia and Thailand have seen active corporate bond markets, although increasing market liquidity and cross-border investment remain a challenge.

The ASEAN+3 member countries need to step up efforts to further develop corporate debt markets and accelerate regional debt market integration to enable the corporate sector to issue long-term LCY debt at a lower cost and in a currency that matches the corporate sector's financing needs. More developed and integrated LCY bond markets will provide a more reliable source of funding to finance corporate investment needs in the domestic market instead of tapping foreign currency-denominated debt markets. This would help not only reduce the region's dependence on foreign-currency financing and its vulnerability to external shocks but also support long-term economic growth by stimulating sound investment by the private sector.